


**ISSN:** 1813-162X

Tikrit Journal of Engineering Sciences available online at: http://www.tj-es.com



## Properties of Fresh and Hardened High Strength Steel Fibres Reinforced Self-Compacted Concrete

Saad Ali Al-Ta'an<sup>1</sup>, Wail Nourildean Al-Rifaie<sup>2</sup>, Khalid Ahmed Al-Neimee<sup>3</sup> Civil Engineering Department, Collage of Engineering, University of Mosul, Mosul, Iraq E-Mail: Saadaltaan@vahoo.com

Civil Engineering Department, Collage of Engineering, Tikrit University, Salahaldeen, Iraq

E-Mail: wnrifaie@yahoo.com

Civil Engineering Department, Collage of Engineering, University of Mosul, Mosul, Iraq

E-Mail: Kalid.engg2013@gmail.com

#### **Abstract**

Fresh and hardened properties of high strength steel fibrous self-compacted concrete were studied in this investigation. One reference high strength self-compacted concrete mix is used, with five percent (by weight of cement) silica fume and eight percent of the cement replaced by limestone powder. Three steel fibres percentages by volume of concrete are used (0.4, 0.8, and 1.2). The used steel fibres were a shelled Harex type with irregular cross-section, equivalent diameter of 0.9278 mm, and 32 mm long. Super plasticizer was used to improve the workability and flow ability of the mixes. The test results showed that the presence of steel fibres decrease the flow ability, and increase the time of spreading, segregation, and passing ability of the fresh concrete. For the fibres percentages used, the fresh properties were within the recommended specifications for the self-compacted concrete. The test results showed an early strength development rate more than that for plain normal concrete due to the presence of the fine materials. As for normal concrete, the test results showed also that the increase in the splitting strength is more than the increase in the compressive strength due to the presence of the steel fibres. The brittle mode of failure of the plain unreinforced specimens changed to a ductile one due to the presence of the steel fibres.

**Keywords:** Compression, limestone powder, Self-compacted concrete, Silica fume, splitting, Steel fibres, Strength.

# خواص الخرسانة الطرية والمتصلبة الليفية عالية المقاومة ذاتية الرص

الخلاصة

في هذا البحث تم دراسة خواص الخرسانة الطرية والمتصلبة الليفية عالية المقاومة وذاتية الرص. استعملت خلطة مرجعية واحدة للخرسانة عالية المقاومة، مع 5% من وزن الأسمنت رماد سيليكا وتم تعويض 8% من وزن الأسمنت بمسحوق الحجر الجيري. كما استعملت ثلاث نسب مئوية (0.4، 0.8 و 1.2) من حجم الخرسانة ألياف فو لاذية من نوع المهاركس القشرية غير منتظمة الشكل بقطر مكافئ 0,9278 ملم وبطول 32ملم. استعمل أيضا ملدن فائق لتحسين قابلية التشغيل والجريان للخرسانة. أظهرت نتائج الفحوصات أن الألياف الفولاذية تقلل من قابلية الجريان للخرسانة الطرية وتزيد من وقت الانتشار، العزل والمرور. ولكن الخواص الطرية اجميع الخلطات الخرسانية المستعملة حققت المواصفات المطلوبة للخرسانة ذاتية الرص. كما أظهرت نتائج الفحص تطورا لمقاومة الانضغاط أكثر من الخرسانة العادية بسبب وجود المواد الناعمة. وكما في حالة الخرسانة العادية أظهرت النتائج أن الزيادة في مقاومة الانشطار أكثر منها في مقاومة الانضغاط بسبب وجود الألياف الفولاذية. نمط الفشل القصف للخرسانة العادية تحول إلى فشل مطيلي بسبب وجود الألياف الفولاذية أيضا.

الكلمات الدالة: الانضغاط، مسحوق الحجر الجيري، خرسانة ذاتية الرص، رماد السليكا، الانشطار، ألياف فو لاذية، مقاومة.

## **Notations**

B<sub>j</sub> Difference between the heights of concrete at the periphery and at the centre of the J-ring.

d<sub>f</sub> Fibre diameter (mm)

D<sub>avq</sub> Average spread diameter (mm)

 $f_c^{'}$  Cylinder strength MPa

 $f_{ct}$  Cylinder strength at time (t) MPa

 $f_{\it sp}$  Splitting strength (MPa)

If Fibre length (mm)

t Age (days)

T<sub>o</sub> Time required for emptying the funnel (sec)

T<sub>5</sub> Time required for emptying the funnel for the second time (sec)

T<sub>500</sub> Time required to reach the 500 mm diameter

V<sub>f</sub> Fibres volume fraction

#### Introduction

Fibre reinforced concrete (FRC) is a concrete with a tensile strength, flexural flexural toughness, resistance, and strain capacity more than those of plain concrete. Moreover, it is characterized by multiple cracking, welldefined post cracking behavior, and a ductile mode of failure under all types of loading [1,2]. Self-compacting concrete (SCC) is a concrete with good flow, spreading, and passing abilities and а good resistance segregation[3,4]. High strength fibre reinforced self-compacting concrete (HFRSCC), can be considered as a high performance hybrid of high strength fibre reinforced and selfcompacting concrete, which retain the properties of both concretes.

It was shown by Miao et al. [5], that self-compacted steel fibre reinforced concrete can be produced with a good fluidity and without bleeding and segregation by using 52% and 70% of the weight of cement, slag and fly ash respectively. Three volume percentages (0.5, 1, and 1.5) of hooked steel fibres (aspect ratio =60) were used. The test results showed that, there was an improvement in the compressive strength up to 20% over the plain concrete, and the fibre / plain concrete strength ratio

decreased with time. The flexural strength and toughness of the produced mixes increased with the fibres percentage.

An investigation was performed by Rao and Ravindra [6], to compare the properties of plain self-compacting concrete (SCC) with (SCC) with steel fibres having a diameter of 0.92 mm. One control (SCC) and ten (SCC) mixes with steel fibres were investigated. Thirty percent of the Cement was replaced by Class F fly ash, and two types of plasticizers were used. The variables were the aspect ratio (15, 25 and 35) and the volume percentage of the fibres (0.5, 1.0, and 1.5). The test results showed that all the mixes can be considered as SCC, although all the mixes satisfy the suggested lower and upper limits[3]. The fibres inclusion did not significantly affect the measured compressive, splitting, and flexural strength. However, the strength and ductility of the fibre reinforced (SCC) specimens increased substantially in the case of specimens with  $v_f = 1\%$  and aspect ratio of 25.

The effect of the fibre type on the rheological and fresh properties of self-compacting concrete was studied by Ozbay et al. [7]. One percent by volume of steel, polypropylene, and polyvinyl alcohol fibres were used, all the three types were of relatively similar sizes. Forty percent of the binder was replaced by fly ash. It was found that steel fibre reinforced SCC can be produced by increasing the amount of high range water reducer. While, polypropylene and polyvinyl fibre reinforced SCC cannot be produced even if the amount of the high range water reducer is increased.

Bohnemann and Brameshuber [8], developed high-strength self-consolidating concretes of a strength up to 115 MPa. A standardized Portland cement was used fly ash (dry bottom furnace) and a high effective super plasticizer based on polycarboxylate ether were applied. Sand with a maximum particle size of 2 mm and a basalt split within the range of 2 mm up to 16 mm were used. Additionally silica slurry with 50 M.-% solid content of amorphous silicon dioxide was added.

High-strength self-consolidating mortars (HSCM) were optimized on a laboratory scale regarding the flow behavior. The HSCC were prepared by adding the coarse aggregate. The results for the stress-strain behavior for

compression, tension, shrinkage and creep were comparable to those of high-strength vibrated concretes. Overall, the investigations have shown that SCC can be designed as high-strength concretes by using silica fume.

The aim of this study is to assess the possibility of producing high strength (SCC) with low fines percentage reinforced with steel fibres of low aspect ratio and varying volume percentages. The study aimed also to find out the effect of the steel fibres on the fresh and hardened properties of the produced mixes.

# **Experimental Program** *Materials*

Many mixes were tried to obtain the target cylinder compressive strength (70 MPa). The final adopted mix proportions by weight were (0.92:0.08:0.05:1.18:1.46: 0.3:0.015) which represent (C:L:SF:S:G: W/C:SP), as shown in Table (1). Ordinary Portland conforming to BS 12[9], eight percent by weight of the cement was replaced by limestone powder passing sieve No. 200 (75 microns). The limestone powder used to act as filler, increase the flow ability, and between decrease friction the constituents. Silica fume is used as five percent of the weight of cement to increase the strength of the mix, the chemical and physical properties are shown in Tables (2) and (3)[10], Fine aggregate with a fineness modulus of 3.1 and coarse aggregate with maximum aggregate size of (10 mm) were used which are conforming to BS 812 [11]. The mix proportions were chosen to produce a nominal cylinder compressive strength of 70MPa. Structuro 504E was used as a super plasticizer whose physical properties are shown in Table (4). The dosage was adjusted as shown in Table (1) to satisfy the SCC specifications [4].

Harex steel fibres of shelled deformed cross section, with a length  $I_f$  of 32 mm, equivalent diameter of 0.9278 mm, and aspect ratio of  $(I_f / d_f = 36.5)$ , and three volume percentages ( $v_f = 0.4$ , 0.8, and 1.2) were used. To get optimum strength improvement, the fibres length should be more than the maximum aggregate size, which in this case 10 mm.

Table 1. Mix Proportions

Physical properties	Standard limits	SF
Specific surface,min,(m²/g)	15	20
Accelerated pozzolanic strength activity index: with Portland cement at 7 days, min percent of control	105	146
Percent retained on 45µm (NO.325), max , %	10	7

**Table 2.** Chemical properties of the used silica fume\*

Mix. No.	V <sub>f</sub> %	Plasticizer By weight of cement %	Mix proportions by weight
M0.0-1.5	0	1.5	0.92 Cement 0.08 Limestone
M0.4-1.8	0.4	1.8	0.05
M0.8-2.0	0.8	2.0	silica fume 1.18 Sand
M1.2-2.5	1.2	2.5	1.46 Gravel 0.3 Water

**Table 3.** Physical properties of the used silica fume with the ASTM 1240-03 limits[10]

Oxides	Content (%)	ASTM C1240-03 <sup>[10]</sup>
SiO <sub>2</sub>	95.95	≥ 85
Al <sub>2</sub> O <sub>3</sub>	0.02	
Fe <sub>2</sub> O <sub>3</sub>	1.10	
CaO	1.21	
MgO	0.10	
SO <sub>3</sub>	0.22	≤4
L.O.I	2.50	≤ 6

**Table 4.** Properties of the Structuro 504 E Hyper plasticizer\*

Colour	Light brown	
Density	1.05	
Physical state	Liquid	
Dose	(0.21-3.15) % of the cement weight	
PH Value	6.5	
Chloride content	Nil	

<sup>\*</sup>Provided by the manufacturer

### Methods of Testing the Fresh Concrete

The following tests were used to measure the properties of the fresh concrete; the slump flow test for the spreading and filling abilities, J-ring test for the passing ability, V-funnel test for the segregation resistance and the L-box for the passing ability. The description of these tests and the corresponding limitations is cited in References [3,4].

#### Specimens for Hardened concrete

The specimens used for measuring the properties of the hardened concrete were; thirty cylinders (150×300 mm) for the compressive and twelve cylinders for the splitting strength.

#### **Results and Discussion**

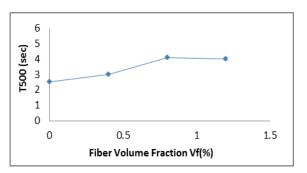
#### **Properties of Fresh Concrete**

#### Flow and filling abilities

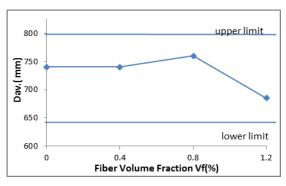
Table (5), and Figure (1) show that the steel fibres increased the time  $T_{500}$  for the three fibre mixes. Table (5) and Figure (2) show also that the average spreading diameter  $D_{avg}$  for the three fibres reinforced SCC mixes did not show a general trend with the fibres volume and this may be attributed to the used relatively high dosage of the super plasticizer. However, both  $T_{500}$  and  $D_{avg}$  for the four SCC mixes are within the specified limitations [3,4], which means that the four mixes have a reliable flow and filling abilities. Figures (1) and (2) show the overall limits for  $T_{500}$  and  $D_{avg}$ .

**Table 5.** Spreading ability of the high strength self-compacted concrete mixes (Slump flow test)

Mix No.	T <sub>500</sub> (sec)	Limits <sup>[4]</sup>	D <sub>max.</sub> (mm)	D <sub>perp.</sub> (mm)	D <sub>avg.</sub> (mm)	Limits [4] Davg.
M0.0-1.	5 2.5		770	710	740	rmal 660-750
M0.4-1.8	3.0	sec	790	690	740	ormal 660-
M0.8-2.0	0 4.1	(2 - 5)	800	720	760	SF2 for normal lications 660- mm
M1.2-2.	5 4.0		720	650	685	SF2 for applications mr



**Fig. 2a.** Influence of the fibres volume on the spreading time (Slump flow test)



**Fig. 2b.** Influence of the fibres volume on the spreading diameter (Slump flow test)

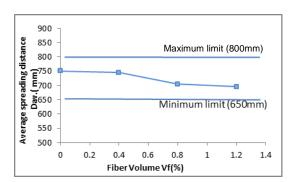
#### Passing ability

Table (6), and Figures (3) to (5) show the test results for the passing ability of the four SCC mixes, the average diameter  $D_{avg}$ , the time required to reach the 500 mm diameter  $T_{500}$  and the difference  $B_i$  between the heights

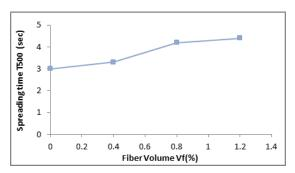
of concrete at the periphery and at the center of the J-ring. The test results show that the presence of the steel fibres decreased the average diameter  $D_{avg}$ , increased the time  $T_{500}$  required for concrete to reach the 500 mm diameter, and increased the difference  $B_j$  between the heights at the periphery and at the center of the J-ring. All the test results are within the specified limits [3,4].

**Table 6.** Resistance to passing of the high strength self-compacted concrete mixes (J-ring test)

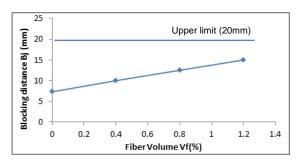
Mix No.	D <sub>max.</sub> (mm)	D <sub>perp.</sub> (mm)	D <sub>avg.</sub> (mm)	T <sub>500</sub> (sec)	B <sub>j</sub> (mm)	Limits <sup>[4]</sup> B <sub>j</sub> (mm)
M0.0-1.5	750	750	750	3.0	7.3	
M0.4-1.8	770	720	745	3.3	10.0	20 mm
M0.8-2.0	730	680	705	4.2	12.5	≤ 20
M1.2-2.5	715	675	695	4.4	15.0	



**Fig. 3.** Influence of fibres volume on the spreading distance in the J-ring test



**Fig. 4.** Influence of fibres volume on the spreading time in the J-ring test



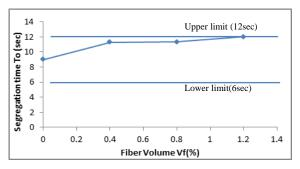
**Fig. 5.** Influence of fibres volume on the blocking distance Bj in the J-ring test

#### Filling and segregation resistance

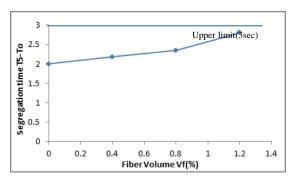
Table (7) and Figures (6) and (7) show the results of the V-funnel test results, which are an index of the filling, segregation resistance, and viscosity of the SCC mixes. The test results show that all the *To* values are within the specified limits. The results show also, that the *T5* values for all the mixes are more than *To*, and this may be attributed to the more hydration that may take place between the time intervals *To* and *T5*. Figure (8) shows the difference in times *T5* –*To* for the four mixes, all the test results comply with the specification limits [3,4].

**Table 7.** Separation and segregation times of the high strength self-compacted concrete mixes (V-funnel test)

Mix No.	To (sec)	To Limit [4] (sec)	T5 (sec)	T5-To (sec)	T5-To Limit [4] (sec)
M0.0-1.5	9		11	2	
M0.4-1.8	11.4	0.40	13.5	2.1	0.0
M0.8-2.0	11.2	6-12	13.7	2.5	0-3
M1.2-2.5	12.0		14.8	2.8	



**Fig. 6.** Influence of fibres volume on the segregation time To in the V-funnel test



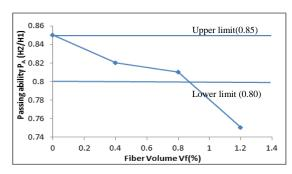
**Fig. 7.** Influence of fibres volume on the segregation time (T5-To) in the V-funnel test

#### Passing ability

Table (8) and Figure (8) show the results of the L-box test results, which are an index of the passing ability of the SCC mixes. The first three SCC mixes comply with the L-box requirements except the fourth one with fibres volume percentage of 1.2 which fall outside the specified range. However, no fibres balling or concrete blocking were noticed for this mix.

**Table 8.** Passing ability of the high strength self-compacted concrete mixes (L-box test)

Mix No.	H1 (mm)	H2 (mm)	P <sub>A</sub> = (H2/H1)	Limits <sup>[4]</sup>
M0.0-1.5	60	70	0.85	
M0.4-1.8	70	85	0.82	
M0.8-2.0	75	90	0.83	0.8 - 0.85
M1.2-2.5	60	80	0.75	



**Fig. 8.** Influence of fibres volume on the passing ability in the L-box test

## Properties of Hardened Concrete Strength development in compression

The strength development is investigated in this study, by casting eighteen cylinders (without steel fibres) and testing each three at

different ages as shown in Table (9) and Figure (9). A regression analysis was performed and the following equation was obtained:

$$\frac{f_{ct}}{f_{c28}'} = \frac{t}{0.98t + 1.3} \quad .... \tag{1}$$

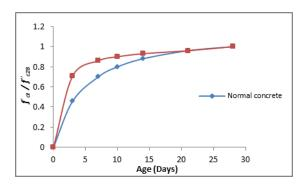
 $f_{\it Ct}$  = the strength at the age (t) days and  $f_{\it C28}$  = the strength at the age 28 days. The test results, as shown in Table (9) and Figure (9) revealed that SCC develops strength at the early ages faster than the normal concrete as shown by the following Equation recommended by the ACI Committee 209 [12]:

$$\frac{f_{ct}}{f_{c28}} = \frac{t}{0.85t + 4} \quad .... \tag{2}$$

The faster strength development may be attributed to the greater percentage of fines that is present in the SCC, which in turn increase the rate of hydration, the other factor is the presence of the super plasticizer that separates the cement particles and distributes them more uniformly in the concrete mix.

**Table 9.** Ratios of the concrete strength to the strength at 28 days

Time (Days)	$f_{ct}/f_{c28}$	$f_{ct}/f_{c28}$	Difference = 100×(normal-
	concrete	(SCC)	SCC)/normal
3	0.46	0.71	54
7	0.70	0.86	23
10	0.80	0.90	13
14	0.88	0.93	6
21	0.96	0.96	0
28	1.0	1.0	0



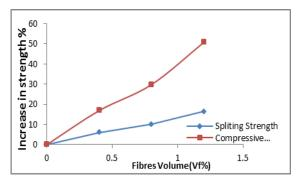
**Fig. 9.** Strength development for normal and high strength SCC

#### Compressive and splitting strength

Compression strength is one of the important properties of hardened concrete. Each figure in Table (10), and Figure (10) represent the average of three cylinders and shows the percentage increase in the compressive and splitting strength with the steel fibres volume. The Figure shows that the rate of increase in the splitting strength is three times the rate of increase in the compressive strength due to the steel fibres addition. This can be attributed to the different failure mechanisms. The increase in the splitting strength is higher than that reported for normal strength fibre SCC by AlTaan and AlNeimee [13], and this can be attributed to the higher bond strength between the matrix and the steel fibres in the high strength fibre reinforced SCC. The strength enhancement depends of course on the mix proportions, fines percentage, and the percentage and dimensions of the fibres.

**Table 10.** Compressive and splitting strength of the four high strength SCC mixes

Mix No.	f <sub>c</sub> ′ MPa	% increase in $f_c$	f <sub>sp</sub> MPa	% increase in $f_{sp}$
M0.0-1.5	70.5		5.9	
M0.4-1.8	74.8	6.1	6.9	16.9
M0.8-2.0	77.7	10.2	7.6	28.8
M1.2-2.5	82.1	16.5	8.9	50.8




**Fig. 10.** Increase in compressive and tensile strength with the fibres volume


#### Mode of failure

Figures (11) and (12) show some of the tested cylinders in compression and splitting. These Figures show that the steel fibres have changed the brittle and sudden mode of failure of plain concrete to a gradual and ductile one, and retain the integrity of the failed specimens.



**Fig. 11.** Typical failed specimens, compression specimen





**Fig. 12.** Typical failed specimens, splitting specimens

#### **Conclusions**

Fibre reinforced self-compacted high strength concrete can be produced using low percentage of limestone powder and silica fume. However, the steel fibres have adverse effect on the spreading, passing, and segregation resistance, which can be compensated for by adjusting the super plasticizer dosage. The strength development in compression of the fibre reinforced high strength SCC at the early ages is more than the usual rate for normal concrete. The maximum increase in the compressive strength due to fibres addition was 16.5%, while the maximum increase in the splitting strength was up to 50.8%. The brittle mode of failure of the fibrous specimens was changed to a ductile one, and the compressive specimens retained their integrity at the ultimate stage.

More test results are required for this type of concrete so that they can be used as guidelines for future mix design and fresh and hardened properties.

#### References

- 1- ACI Committee 544.4R-88, "Design Considerations for Steel Fibre Reinforced Concrete", Re-approved, Manual of Concrete Practice, pp 18, 1999.
- 2- ACI Committee 544.1R-96, "State-of the-Art report on Fibre Reinforced Concrete", Manual of Concrete Practice, pp 66, 1996.
- 3- EFNARC, "Specification and Guidelines for Self- Compacting Concrete", Association House, UK, pp 32, 2002.
- 4-The European Guidelines for Self-Compacting Concrete, "Specification, Production and Use", pp 68, 2005.
- 5- Miao, J. C., and Yang, C. A., "Influences of Fibre Content on Properties of Self-Compacting Steel Fibre Reinforced Concrete", Jour. of the Chinese Institute of Engineers, Vol. 6, No. 4, pp. 523-530, 2003.
- 5-Rao, B. K. and, Ravindra, V., "Steel Fibre Reinforced Self Compacting Concrete Incorporating Class F FlyAsh", International Jour. Of Engineering Science and Technology, Vol. 2, No. 9, pp. 4936-4943, 2010.
- 7- Ozbay, E., Cassagnebere, F., and Lachemi, M., "Effects of Fibre Types on the Fresh and Rheological Properties of Self-Compacting Concrete, "Design, Production and Placement of Self-Consolidating Concrete, Sixth International RILEM Symposium on Self-Compacting Concrete (4th North American Conference on the Design and Use of SCC Montreal (Canada), Sept. 26-29, pp. 435-443, 2010.
- 8- Bohnemann, C., and Brameshuber, W., "Development of High Strength Self Consolidating Concrete and Examination of the Characteristics Values", Design, Production and Placement of Self-Consolidating Concrete, Sixth International RILEM Symposium on Self- Compacting Concrete (4th North American Conference on the Design and Use of SCC, Montreal (Canada), Sept. 26- 29, pp. 899-906, 2010.

- 9- British Standard Institution, "Portland Cement (Ordinary and Rapid Hardening", BS 12. 1971.
- 10- American Society for Testing and Materials, "Standard Specifications for Use of Silica Fume as a Mineral Admixture on Hydraulic-Cement, Mortar and Grout", 2003.
- 11- British Standard Institution, "Aggregates from Natural Source for Concrete", BS 882. 1992.
- 12- ACI Committee 209R-92, [1992], "Prediction of Creep, Shrinkage, and
- Temperature Effects in Concrete Structures", ACI Manual of Concrete Practice, (ACI 209R-92), 47 pp, (Reapproved 1997).
- 13- AlTaan, S. A., and AlNeimee, K. A. "Fresh and Hardened Properties of Steel Fibres Reinforced Self-Compacted Concrete", International Journal of Applied Engineering Research, Vol. 6, No. 13, pp. 1565 -1578, 2011.